# Sarix Enhanced Duo



10 MP

16 MP

Securing stairwells and hallways is difficult. You usually need multiple cameras, which can cause blindspots or added costs. The Sarix Enhanced Duo combines two sensors into one to help capture various angles without the expense and hassle of installing and managing two cameras.



# **Features**

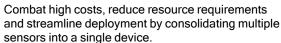




Orient the cameras to capture a full 180-degree view or position them in opposite directions to keep track of activity happening in two different directions simultaneously.



### Max protection, less resources



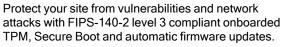


### Elevate your security

Use Elevate to automate camera management tasks and decrease routine checks and maintenance.



### Your peace of mind, in mind





#### Use your eyes and ears

Use the camera's built-in microphone and audio analytics to detect loud or unusual sounds and record audio when necessary.



#### Work with your current systems

Eliminate the need and costs associated with a site overhaul. The Sarix Enhanced Duo fits into your existing system and can connect to any third-party VMS.





# **Specifications**

Image Performance		2 x 3.0 MP	2 x 5.0 MP	2 x 8.0 MP		
Image Sensor		1/2.8" CMOS				
Imaging Area (H	xV)	5.18 mm x 3.89 mm 0.204" x 0.153"		5.57 mm x 3.13 mm 0.219" x 0.123"		
Aspect Ratio		4:3		16:9		
	WDR Off	Up to 80 dB				
Dynamic Range	WDR On Measured According to IEC 62676 Part 5	Up to 105 dB		Up to 114 dB		
	WDR On	Up to 120 dB				
Camera Operating Mode		Full Feature / No Video Analytics / High Framerate				
Max Frame Rate		(50 Hz/60 Hz): 25 fps/30 fps in High Framerate Mode <sup>1</sup> , otherwise 20fps/20fps				
Streaming Resolutions	Primary	(4:3) 2048x1536, 1792x1344 (16:9) 2048x1152, 1920x1080	(4:3) 2592x1944, 2048x1536 (16:9) 2560x1440, 1920x1080	(4:3) 2880x2160, 2560x1920 (16:9) 3840x2160, 3200x1800, 3072x1728, 1920x1080		
	Secondary	(4:3) 1760x1320, 1600x1200, 1280x960, 960x720, 800x600, 640x480, 512x384, 384x288 (16:9) 1920x1080, 1280x720, 768x432, 640x360, 512x288	(4:3) 1440x1080, 1280x960, 800x600, 640x480, 512x384, 384x288 (16:9) 1920x1080, 1280x720, 768x432, 640x360, 512x288	(4:3) 1920x1440, 1600x1200, 1280x960, 800x600, 640x480, 512x384, 384x288 (16:9) 1920x1080 , 1280x720, 768x432, 640x360, 512x288		
	Tertiary	(4:3) 640x480, 384x288 (16:9) 640x360	(4:3) 512x384, 384x288 (16:9) 640x360	(4:3) 512x384 (16:9) 640x360		
Bandwidth Management		Pelco Smart Compression technology; Idle scene mode				
3D Noise Reduction Filter		Yes				
Signal-to-Noise Ratio (SNR)		>50dB				

<sup>&</sup>lt;sup>1</sup> Analytics are disabled in High Frame Rate mode.

Lens and IR Illumination				
Lens focal length (EFL)		Wide: 3.24 mm Tele 7.33 mm		
IR Illumination (high power 850 mm LEDs)*		30 m (25.5W PoE+) 25m (13W PoE)		
	3 MP	Monochrome: 0.lux in monochrome mode Color: 0.005 lux in monochrome mode; 0.02 lux in color mode		
Minimum Illumination Without IR	5 MP	Monochrome: 0 lux in monochrome mode Color: 0.005 lux in monochrome mode; 0.02 lux in color mode		
	8 MP	Monochrome: 0 lux in monochrome mode Color: 0.005 lux in monochrome mode; 0.05 lux in color mode		
	3 MP	(4:3) Wide: 96°, Tele: 40°		
Horizontal Angle of View Based on Aspect Ratio (Per Image Sensor)	5 MP	(4:3) Wide: 96°, Tele: 40°		
rispections (commage contest)	8 MP	(16:9) Wide: 104°, Tele: 43°		
	3 MP	(4:3) Wide: 70°, Tele: 30°		
Vertical Angle of View Based on Aspect Ratio (Per Image Sensor)	5 MP	(4:3) Wide: 70°, Tele: 30°		
rioposit riums (i si image semesir)	8 MP	(16:9) Wide: 55°, Tele: 24°		
Max Aperture		F1.6		
Lens Control		Remote Zoom and Focus, Autofocus, IR Cut Filter		

Image Control		
Image Compression Method	H.264 Pelco Smart Compression, H.265 Pelco Smart Compression, Motion JPEG	
Streaming	Multi-stream H.264, Multi-stream H.265, Motion JPEG	
Electronic Shutter Control	Automatic, Manual (1/7.5 to 1/30000 sec)	
Day/Night Control	Automatic, Manual, External	
Flicker Control	50 Hz, 60 Hz	
White Balance	Automatic, Manual	
Backlight Compensation	Adjustable	
Image Rotation	0°, 90°, 180°, 270° including Corridor Mode	
Privacy Zones	Up to 64 zones	
Motion Detection	Pixel motion: selectable sensitivity and threshold. Classified object detection	
Camera Tamper Detection	Yes	

Network	
Network	100BASE-TX
Cabling Type	CAT5e
Connector	RJ-45
API	ONVIF® compliance Profile S, Profile T, Profile M, and Profile G (www.onvif.org)
Security	Password protection, HTTPS encryption, digest authentication, WS authentication, user access log, 802.1x port based authentication, FIPS 140-2 L1, onboard FIPS 140-3 L3 certified TPM, Secure Boot, Signed and encrypted firmware, CC EAL6+
Protocols	IPv6, IPv4, HTTP, HTTPS, SOAP, DNS, NTP, RTSP, RTCP, RTP, TCP, UDP, IGMPv3, ICMP, DHCP, Zeroconf, HSTS
Streaming Protocols	RTP/UDP, RTP/UDP multicast, RTP/RTSP/TCP, RTP/RTSP/HTTP/TCP, RTP/RTSP/HTTPS/TCP, HTTP
Device Management Protocols	SNMP v2c, SNMP v3

Peripherals	
Onboard Storage*	Two microSD/microSDHC/microSDXC slots – video speed class card required. Class V10 or better recommended.
USB Port	USB 2.0

<sup>\*</sup>Maximum tested capacity is 1.5 TB.

Auxiliary I/O		
Audio Input/Output	Line level audio I/O	
Audio Compression Method	G.711 PCM 8 kHz, Opus	
External I/O Terminal	1x Relay In, 1x Relay Out	
Microphone	Built-in microphone for audio analytics, with physical disable switch	

Mechanical		Direct Surface Mount	Surface Mount with Junction Box	Pendant Mount with NPT Adapter
Dimensions	Camera Assembly	218 x 125 x 86 mm	250 x 157 x 126 mm	236 x 143 x 151 mm
(L x W x H)	Accessory Only	N/A	250 x 157 x 50 mm	236 x 143 x 75 mm
Camera Weight		1.42 Kg	2.43 Kg	1.74 Kg
Dome Bubble		Polycarbonate		
Body		Polycarbonate and aluminum		
Finish		Cast, powder coat grey (Pantone 427C)		
Adjustment Range		Pan: 180°, Azimuth: 360°, Tilt: 30° – 95° tilt (recommended), 10° – 95° tilt (maximum)		

Electrical		
Power Consumption		25.4W
Dower Course	PoE	IEEE 802.3af Class 3
Power Source	PoE+	IEEE 802.3at Class 4
RTC Backup Battery		3V manganese lithium
Memory		4GB RAM 4GB Flash

Environmental			
Operating Temperature		-40 °C to +65 °C (-40 °F to 149 °F) with IEEE 802.3at Class 4 (25.5W PoE+) with ambient convection -20 °C to +65 °C (-22 °F to 149 °F) with IEEE 802.3af Class 3 (13W PoE) with ambient convection	
IR Illuminator Behavior	PoE	The IR illuminator operates at 40% power regardless of temperature	
IK IIIuminator Benavior	PoE+	The IR illuminator operates at 50% power if the temperature is below -30°C (-22°F) or above 60 °C (140 °F)	
Startup Temperature		-40°C to +65°C (-40°F to 149°F) with IEEE 802.3at Class 4 (25.5W PoE+) with ambient convection -20°C to +65°C (-22°F to 149°F) with IEEE 802.3af Class 3 (13W PoE) with ambient convection	
Absolute Minimum Temperature		74°C (165°F) per NEMA TS2 (Temp.) para 2.2.7.2 - 2.2.7.7	
Storage Temperature		-10°C to +70°C (14°F to 158°F)	
Humidity		0 - 95% non-condensing	

Certifications	
Certifications/Directives UL, cUL, CE, ROHS, RCM, UKCA, NOM, KC, BIS, CMIM	
Safety	UL 62368-1, CSA 62368-1, IEC/EN 62368-1 IEC 62471
Environmental	IEC 60529 IP66, IP67, IP68 (1.8m depth for 1 hour) IEC/EN 62262 Impact (IK10) NEMA 4X IEC 60068-2-6 Product Vibration IEC 60068-2-27 Product Shock NEMA TS2 paragraph 2.2.7-2.29
Electromagnetic Emissions	FCC Part 15 Subpart B (Class B) ICES-003 (Class B) EN 55032 (Class B) EN 61000-6-3 EN 61000-3-2 EN 61000-3-3
Electromagnetic Immunity	EN 55035 EN 61000-6-1 EN 50121-4 EN 50130-4
Warranty	Limited 5-year Warranty

Supported Video Analytics* Events	
Objects in Area	The event is triggered when the selected object type and/or subtype moves into the region of interest.
Object Loitering	The event is triggered when the selected object type and/or subtype stays within the region of interest for an extended amount of time.
Objects Crossing Beam	The event is triggered when the specified number of objects and/or subtypes have crossed the directional beam that is configured over the camera's field of view. The beam can be unidirectional or bidirectional.
Object Appears or Enters Area	The event is triggered by each object type and/or subtype that enters the region of interest. This event can be used to count objects.
Object not Present in Area	The event is triggered when no objects are present in the region of interest.
Objects Enter Area	The event is triggered when the specified number of object type and/or subtype have entered the region of interest.
Objects Leave Area	The event is triggered when the specified number of object type and/or subtype have left the region of interest.
Object Stops in Area	The event is triggered when an object type and/or subtype in a region of interest stops moving for the specified threshold time.
Direction Violated	The event is triggered when an object type and/or subtype moves in the prohibited direction of travel.
Smart Motion Rule	Events are sent for person (including crawling) and vehicle present, against default-unchangable parameters
Tamper Detection	The event is triggered when the scene unexpectedly changes.
Crowd Size	This event is triggered when the number of people is exceeded over a configurable duration.
Unusual Crowd Growth	This event is triggered when a crowd size grows unexpectedly.
Unusual Crowd Size	This event is triggered when an unusual crowd size is detected

<sup>\*</sup>Analytics capabilities, including detection range, may vary by camera line. See the PelcoSmart Analytics Design Guide for details.

	Supported Classified Object Types	
Object Types in Outdoor Mode		Vehicle, sub-types: Car, Pickup Truck, Large Truck, Van, Bicycle, Motorcycle, Bus Person
	Object Types in Indoor Mode	Person

Supported Audio Analytics Events				
Scream	Up to 15m (50ft)			
Glass Break	Up to 15m (50ft)			
Car Alarm	Up to 30m (100ft)			
Smoke Alarm	Up to 15m (50ft)			
Dog Bark	Up to 15m (50ft)			
Tire Screech <sup>1</sup>	Up to 15m (50ft)			
Loud Noise	Up to 40m (130ft)			
Ultrasonic Panic Alarm <sup>2</sup>	Up to 40m (130ft)			

 $<sup>^{1}\</sup>mbox{The detection range}$  is limited to up to 8 meters in loud environments.

<sup>&</sup>lt;sup>2</sup>The detection range is influenced by the quality and power of the device used to create the panic alarm.

VideoXper Supported Features					
	3.22	Support for video analytic events without vehicle sub-classes.			
3.23 or higher		Support for crowd detection, audio analytics and video analytic events with vehicle sub-classes.			

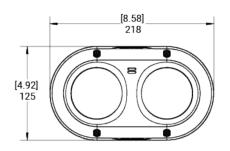
Pelco Connect Supported Features					
Genetic Support for Pelco Forensic Search and Analytics Configuration with the Genetec plugin					
Milestone Support for Pelco Forensic Search and Analytics Configuration with the Milestone plugin.					
Pelco Elevate Supported Features					

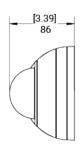
	Pelco Elevate Supported	d Features
Image Health  Detects incremental changes in the camera's view, such as position shifts of ONVIF-conformant events and summarized email reports.		Detects incremental changes in the camera's view, such as position shifts or obstructions. Notifies users through ONVIF-conformant events and summarized email reports.
	Firmware Management	Schedule and deploy automatic firmware updates to mulitple cameras, or update individual cameras on demand.

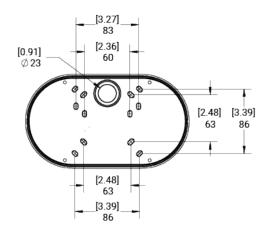
# **Outline Dimensions**

Dual Head Camera with Provided Surface Mount (SBDE1 Camera)

[X.X]	INCHES
Χ	MM

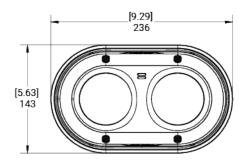


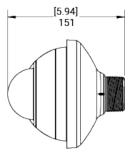




# **Dual Head Camera with NPT Adapter**

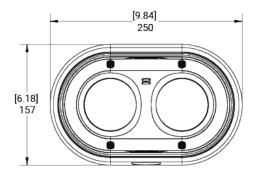
(SBDE1 Camera + NPTA-1201)

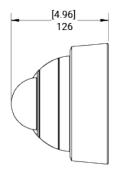


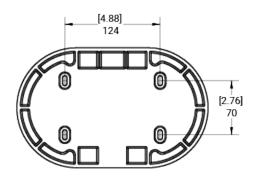


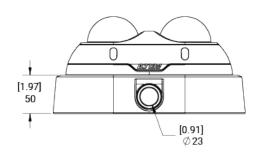
## **Dual Head Camera with Junction Box Mount**

(SBDE1 Camera + JBOX-1201)



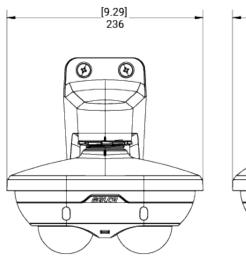


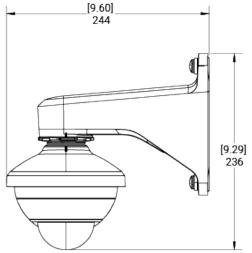


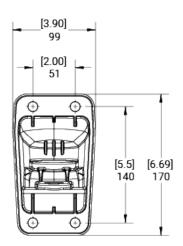


## **Dual Head Camera with Pendant Mount**

(SBDE1 Camera + NPTA-1201 + WLMT-1021)







# **Ordering Information**

### Cameras

Camera Part Number	Resolution (MP)	WDR	SureVision Technology	Lens	IR	Analytics	Smart Compression	Microphone
SBDE1-6V7-E2H-IR	2 x 3.0	$\sqrt{}$	√	3.24 - 7.33 mm	√	$\checkmark$	$\sqrt{}$	√
SBDE1-10V7-E2H-IR	2 x 5.0	<b>√</b>	1	3.24 - 7.33 mm	1	<b>√</b>	1	√
SBDE1-16V7-E2H-IR	2 x 8.0	√	√	3.24 - 7.33 mm	<b>V</b>	√	V	√

#### Accessories

Part Number	Description
NPTA-1201	Pendant NPT Adapter
WLMT-1021	Pendant wall arm, 1.5" NPT female, 20 cm (7.8") long
JBOX-1201	Optional junction box mounting adapter
DMSLD-1201	Weathershield for dual head cameras
PLMT-1001	Pole mount adapter
CRNMT-1001	Corner mount adapter
PEL-AA-GUNSHOT	Camera Gunshot Audio Analytics Channel, one per camera
PEL-AA-GUNSHOT-180D	Camera Gunshot Audio Analytics Channel, 180 day demo license. Please contact Technical Support.
USB-AC56-NA-MSI	USB Wifi adapter install kit (North America)
USB-AC56-EU-MSI	USB Wifi adapter install kit (Europe)

# Support

Learn more and find additional documentation at <u>pelco.com</u> or email <u>support@pelco.com</u> for specific product support.





Feb 2025 | C5072S | Rev 15

© 2025, Motorola Solutions, Inc. All rights reserved. MOTOROLA, MOTO, MOTOROLA SOLUTIONS, and the Stylized M Logo are trademarks or registered trademarks of Motorola Trademark Holdings, LLC and are used under license. Pelco, the Pelco logo, and other trademarks associated with Pelco products referred to in this publication are trademarks of Pelco, Inc. or its affiliates. All other product names and services are the property of their respective companies. Product specifications and availability are subject to change without notice.